
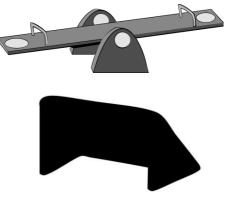
#### **EXERCISES**

# 1. Look at the picture. Circle A, B, or C.

- **Example** (A) It's a frisbee.
  - (B) It's a tree.
  - 1 (A) It's a pool.
    - (B) It's an ice cream.
    - (C) It's a goal.
  - 2 What is in the park?
    - (A) A slide
    - (B) Two seesaws
    - (C) Two boys
  - 3 Where's the ball?
    - (A) It's in the goal.
    - (B) It's in the tree.
    - (C) It's on the slide.
  - 4 Where's the bike?
    - (A) The tree is under the bike.
    - (B) The bike is under the tree.
    - (C) The bike is on the tree.

2. Look at the picture, read, and guess. What is it? Circle A, B, or C.









**Example** It's a toy. It's in the pool. What is it?

- (A) It's a ball.
  - (B) It's a frisbee.
  - (C) It's a seesaw.

1. It's a toy. It's under the chair. What is it?

- (A) It's a table.
- (B) It's a frisbee.
- (C) It's an ice cream.

2. They're black. They're on the man's face. What are they?

- (D) They're sunglasses.
- (E) They're shoes.
- (F) They're shorts.

3. It's nice and cool. It's on the table. What is it?

- (G) It's a pool.
- (H) It's my mom.
- (I) It's an ice cream.

# Reading

# 3. Read and answer the questions. Circle A, B, or C.

I'm Nam. This is my house. I can see the park from my window. I can see a slide and a goal in the park. My friend, Vinh, is in the park. He is on the slide. Vinh has a dog. It is under the slide. There's a pool in the park, too. I can see a boy in the pool. He is my brother. I like playing in the park!

**Example** What is the boy's name?

(A) nam(B) Nam(C) Vinh

- 1. What can Nam see?
- (A) He can see a slide, a pool and a goal.
- (B) He can see a girl, a pool and a slide.
- (C) He can see a pool, a boy and a cat.

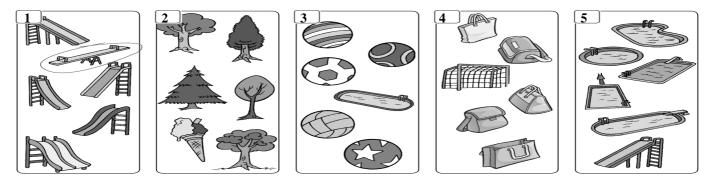
2. Where is Vinh?

- (D) He is under the slide.
- (E) He is in the pool.
- (F) He is on the slide.

3. Where is Nam's brother?


- (G) He's in the house.
- (H) He's in the pool.
- (I) He's in the goal.

# 4. Circle the odd-one-out. Write.




seesaw seesaw

5. Look and write.



6. Write (yes) or (no).



2	 the book?	 in the bag.
3	 the doll?	 ·
4	 the apple?	 

#### ANSWER

1. Look at the picture. Circle A, B, or C. 1. C 2. A 3. A 4. B


#### 2. Look at the picture, read, and guess. What is it? Circle A, B, or C.

1. B 2. A 3. C

#### 3. Reading

1. A 2. C 3. B

#### 4. Circle the odd-one-out. Write.



1seesaw

2. ice cream

3. pool

4. on

4. goal

5. slide

#### 5. Look and write. 1. on 2. in 3. under

# 6.Write (yes) or (no)

slide - Yes, tree - Yes, seesaw - No, sofa - No, ice cream - Yes

# 7.Complete the words

1. frisbee 2. slide 3. pool 4. goal 5. seesaw

# 8. Complete the sentences with *in*, *on*, or *under*.

1. in 2. on 3. in 4. on 5. under

# 9. Look at the picture again and complete the sentences.

- 2. <u>Where's the book?</u> <u>It's in the bag.</u>
- 3. <u>Where's the doll?</u> <u>It's in the pool.</u>
- 4. <u>Where's the apple?</u> <u>It's in the bag.</u>